



ENGLISH



ESPAÑOL



marantz

AV Surround Receiver SR5008



Getting Started

Mise en route

Antes de empezar

Welcome

Thank you for choosing a Marantz AV receiver. This guide provides step-by-step instructions for setting up your AV receiver.

If you have setup problems:

If you need additional help in solving problems, contact Marantz customer service in your area.

For details, see the Marantz homepage. www.marantz.com

1-855-ONE-Marantz

1-855-663-6272

Call for Assistance: 9:00AM to 8:00PM M-F E.S.T.

For frequency asked questions please visit

http://marantz.custhelp.com/app/answers/list

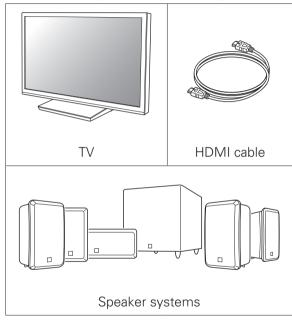
For US and Canada only

Before You Begin

What's In the Box

Getting Started Owner's Manual Safety Instructions (this getting started) Receiver Power cord Setup and measurement microphone AM loop antenna FM indoor Remote R03/AAA batteries control unit antenna Cable label Warranty (for USA) (for CANADA)

Required for setup





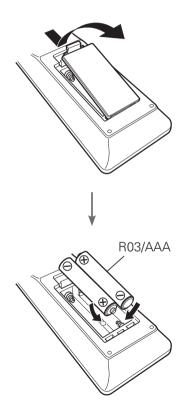
These drawings are for illustrative purposes only and may not represent the actual product(s).

Setup

There are three steps to the setup process.

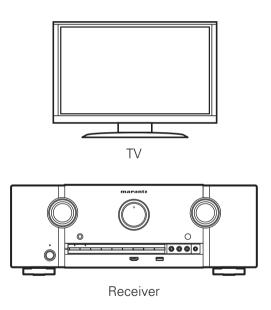
- 1 Install batteries in the remote control unit
- 2 Connect the receiver to your TV
- 3 Follow the On-Screen Setup Assistant



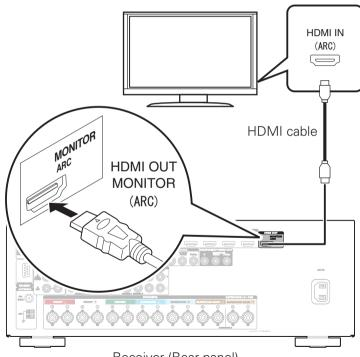


2 Connecting the receiver to your TV

□ Place the receiver near your TV.




☐ Connect the receiver to your TV with an HDMI cable.



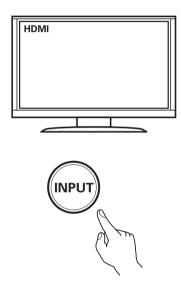
Receiver (Rear panel)

☐ Turn on the TV.



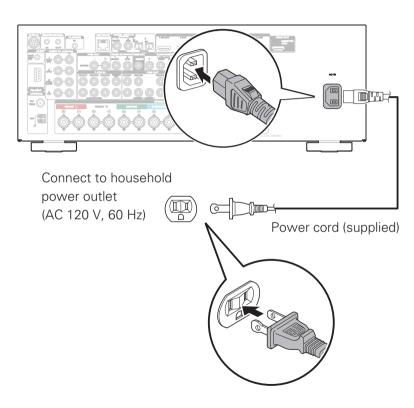
TV remote control unit

□ Select the appropriate HDMI input on your TV.

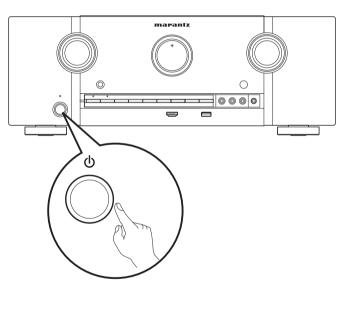


TV remote control unit

☐ Turn on receiver.



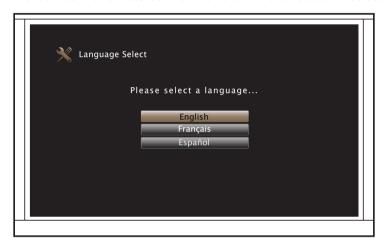
• Press **t** to turn on receiver.



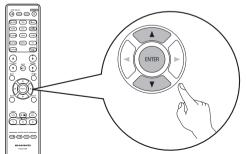
3

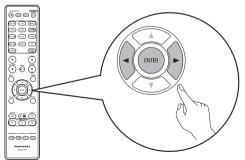
Follow the On-Screen Setup Assistant

The Setup Assistant will walk you through connecting and configuring your speakers and components to your Marantz receiver. Please use the remote control and follow the on-screen instructions.



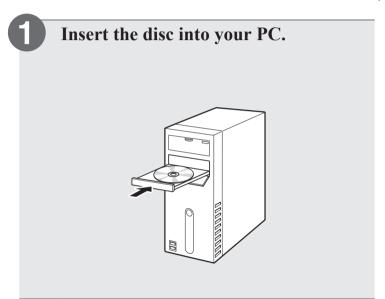







Owner's Manual

The included CD-ROM contains an Adobe PDF version of the full owner's manual for the AV receiver. Please reference this manual for more details about the setup and operation of the receiver and it's features.





Product Name : AV Surround Receiver

Model Number : SR5008

www.marantz.com

You can find your nearest authorized distributor or dealer on our website.



D&M Holdings Inc. Printed in China 5411 11026 00AM Free Manuals Download Website

http://myh66.com

http://usermanuals.us

http://www.somanuals.com

http://www.4manuals.cc

http://www.manual-lib.com

http://www.404manual.com

http://www.luxmanual.com

http://aubethermostatmanual.com

Golf course search by state

http://golfingnear.com

Email search by domain

http://emailbydomain.com

Auto manuals search

http://auto.somanuals.com

TV manuals search

http://tv.somanuals.com